# **SIEMENS**

Product data sheet 3RT1015-1AP01



CONTACTOR, AC-3 3 KW/400 V, 1 NO, AC 230 V, 50/60 HZ, 3-POLE, SIZE S00, SCREW CONNECTION

General technical data:		
product brand name		SIRIUS
Size of the contactor		S00
Protection class IP / on the front		IP20
Degree of pollution		3
Installation altitude / at a height over sea level / maximum	m	2,000
Ambient temperature / during operating	°C	-25 +60
Mechanical operating cycles as operating time		
of the contactor / typical		30,000,000
• of the contactor with added auxiliary switch block / typical		10,000,000
<ul> <li>of the contactor with added electronics-compatible auxiliary switch block / typical</li> </ul>		5,000,000

Main circuit:		
Number of NC contacts / for main contacts		0
Number of NO contacts / for main contacts		3
Operational current		
• at AC-1 / at 400 V		
• at 40 °C ambient temperature / rated value	Α	18
• at 60 °C ambient temperature / rated value	Α	16
• at AC-3 / at 400 V / rated value	Α	7

• at AC-4 / at 400 V / rated value	Α	6.5
• with 1 current path / at DC-1		
• at 24 V / rated value	Α	15
• at 110 V / rated value	Α	1.5
• with 2 current paths in series / at DC-1		
• at 24 V / rated value	Α	15
• at 110 V / rated value	Α	8.4
<ul> <li>with 3 current paths in series / at DC-1</li> </ul>		
• at 24 V / rated value	Α	15
• at 110 V / rated value	Α	15
• with 1 current path / at DC-3 / at DC-5		
• at 24 V / rated value	Α	15
• at 110 V / rated value	Α	0.1
• with 2 current paths in series / at DC-3 / at DC-5		
• at 24 V / rated value	Α	15
• at 110 V / rated value	Α	0.25
<ul> <li>with 3 current paths in series / at DC-3 / at DC-5</li> </ul>		
• at 24 V / rated value	Α	15
• at 110 V / rated value	Α	15
Service power		
• at AC-2 / at 400 V / rated value	kW	3
• at AC-3 / at 400 V / rated value	kW	3
• at AC-4 / at 400 V / rated value	W	3,000

Control circuit:		
Type of voltage / of the controlled supply voltage		AC
Operating range factor control supply voltage rated value / of the magnet coil		
• at 50 Hz		
• for AC		0.8 1.1
• at 60 Hz		
• for AC		0.85 1.1
Apparent pull-in power / of the solenoid / for AC	V-A	27
Apparent holding power / of the solenoid / for AC	V·A	4.4
Inductive power factor / with the pull-in power of the coil		0.8
Inductive power factor / with the pull-in power of the coil		0.27

Auxiliary circuit:	
Contact reliability / of the auxiliary contacts	1 faulty switching per 100 million (17 V, 1 mA)
Number of NC contacts / for auxiliary contacts / instantaneous switching	0

Number of NO contacts / for auxiliary contacts / instantaneous	1	
switching		

Short-circuit:	
Design of the fuse link	
• for short-circuit protection of the auxiliary switch / required	fuse gL/gG: 10 A
• for short-circuit protection of the main circuit	
<ul> <li>with type of assignment 1 / required</li> </ul>	fuse gL/gG: 35 A
<ul> <li>at type of coordination 2 / required</li> </ul>	fuse gL/gG: 20 A

Installation/mounting/dimensions:		
Type of mounting		screw and snap-on mounting onto 35 mm standard mounting rail according to DIN EN 50022
series installation		Yes
Width	mm	45
Height	mm	57.5
Depth	mm	72
Distance, to be maintained, to earthed part / sidewards	mm	6

Connection type:	
Design of the electrical connection	
for main current circuit	screw-type terminals
<ul> <li>for auxiliary and control current circuit</li> </ul>	screw-type terminals
Type of the connectable conductor cross-section	
• for main contacts	
• solid	2x (0.5 1.5 mm²), 2x (0.75 2.5 mm²), max. 2x (0.75 4 mm²)
• finely stranded	
<ul> <li>with conductor end processing</li> </ul>	2x (0.5 1.5 mm²), 2x (0.75 2.5 mm²)
• for AWG conductors / for main contacts	2x (20 16), 2x (18 14), 1x 12
for auxiliary contacts	
• solid	2x (0.5 1.5 mm²), 2x (0.75 2.5 mm²), max. 2x (0.75 4 mm²)
• finely stranded	
<ul> <li>with conductor end processing</li> </ul>	2x (0.5 1.5 mm²), 2x (0.75 2.5 mm²)
• for AWG conductors / for auxiliary contacts	2x (20 16), 2x (18 14), 1x 12

# Certificates/approvals:

### **General Product Approval**













Functional Safety / Safety of Machinery Declaration of Conformity

**Test Certificates** 

Type Examination



Special Test Certificate

## **Shipping Approval**













**Shipping Approval** 





Confirmation

other

Environmental Confirmations

### **Further information:**

Information- and Downloadcenter (Catalogs, Brochures,...)

http://www.siemens.com/industrial-controls/catalogs

Industry Mall (Online ordering system)

http://www.siemens.com/industrial-controls/mall

### Cax online generator:

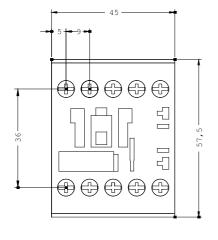
http://www.siemens.com/cax

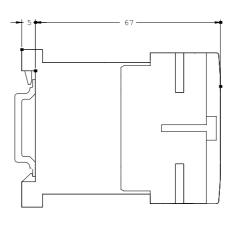
#### Service&Support (Manuals, Certificates, Characteristics, FAQs,...)

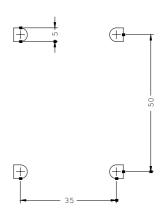
http://support.automation.siemens.com/WW/view/en/3RT1015-1AP01/all

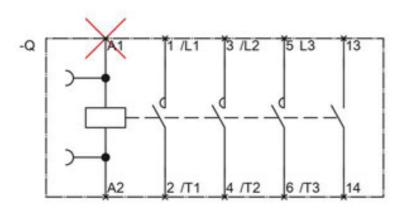
Image database (product images, 2D dimension drawings, 3D models, device circuit diagrams, ...)

 $\underline{\text{http://www.automation.siemens.com/bilddb/cax\_en.aspx?mlfb=3RT1015-1AP01}$ 









last change: Mar 1, 2013